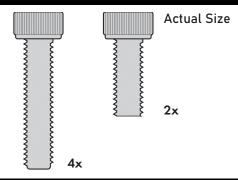




# Rod Holder

#### **INSTALLATION MANUAL**

## **Included Hardware Identification**



The Fishmaster Rod Holder is a simple yet very useful accessory to have on your T-Top. The amount of adjustability that the Rod Holder offers means it can be mounted just about anywhere on the T-Top.

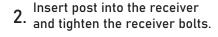
## **Gather Additional Tools and Materials**

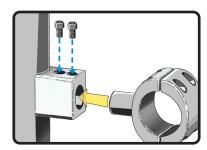
Allen Wrench Set

Red Loctite®

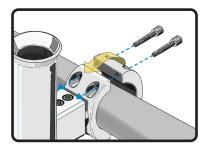
#### Step 1: Installing the Rod Holder

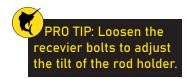
- Determine where you will
- install the rod holders.

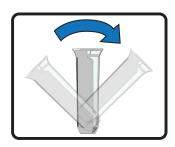


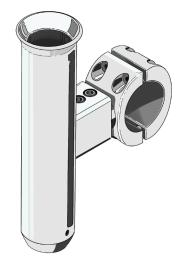


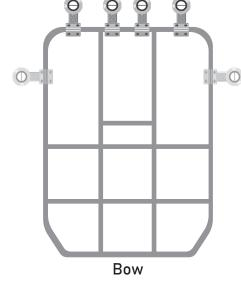
Install the rod holder to your desired 3. location. Apply Red Loctite for a firm hold. Tighten down all four clamp bolts.











PRO TIP: Placing the rod holders, evenly spaced, in the aft of the t-top is a common mounting point.